
TUGBOAT

Twin screw certified tugboat in operational condition.

Type Built Dimensions Draft Propulsion Main engines Output Gearboxes Speed Sailing range Bollard pull Displacement Light ship Tonnage Deck equipment	Tugboat 12-2013 14.80 / 11.12 x 5.80 m 2.30 m Two fixed pitch propeller 2x Volvo, type D16 MH 1500 hp total Dong-I \pm 9.5 knots \pm 1.600 nm \pm 16 tonnes 65.300 mt 50.929 mt GRT 18.8 / NRT 5.6 Mampaey towing hook	s in nozzles
Tank capacities	Fuel oil	11.264 m ³
	Fresh water	2.153 m ³
	Sewage	0.82 m ³
	Bilge	0.82 m ³
	Ballast	3.89 m ³
Accommodation	Galley, 2 berths, toilet	
Nav./comm. equipment	According to GMDSS A2	
Class	Bureau Veritas I &HULL •MACH Tug Coastal Area	



TUGBOAT




TUGBOAT





TUGBOAT





TUGBOAT






TUGBOAT





TUGBOAT




TUGBOAT



TUGBOAT





TUGBOAT



TUGBOAT





TUGBOAT

